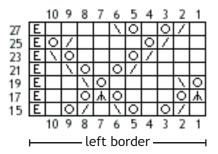
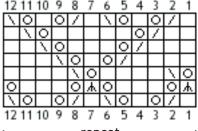


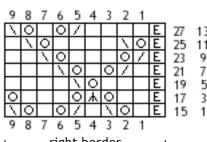
Advent 2014 - day 2

the pattern shows only the right side rows find the symbols & abbreviations and how to knit stitches in the wrong side rows in the file of day 1, page 2

inner row numbers are total numbers of rows for shawl without lengthening patterns outer row numbers are row numbers of this day's pattern







normal row numbers are total numbers of rows for shawl without lengthening patterns italic row numbers are row numbers of this day's pattern

row 15: edge st, k, yo, skpo, k, k2tog, yo, k, yo, skpo,

row 1 * k, k2tog, yo, k, yo, skpo, k, k2tog, yo, k, yo, skpo, * k, k2tog, yo, k, yo, skpo, k, k2tog, yo, k, edge st

row 17: edge st, 2x k, yo, s2kpo, yo, 3x k, yo,

row 3 * s2kpo, yo, 3x k, yo, s2kpo, yo, 3x k, yo, * s2kpo, yo, 3x k, yo, s2kpo, yo, 2x k, edge st

row 19: edge st, 3x k, yo, skpo, 4x k,

row 5 * yo, skpo, 4x k, yo, skpo, 4x k, * yo, skpo, 4x k, yo, skpo, 2x k, edge st

row 21: edge st, k, k2tog, yo, k, yo, skpo, 3x k,

row 7 * 4x k, k2tog, yo, k, yo, skpo, 3x k, * 4x k, k2tog, yo, k, yo, skpo, k, edge st

row 23: edge st, k2tog, yo, 3x k, yo, skpo, 2x k,

row 9 * 3x k, k2tog, yo, 3x k, yo, skpo, 2x k, 3x k, k2tog, yo, 3x k, yo, skpo, edge st

row 25: edge st, yo, skpo, 4x k, yo, skpo, k,

row 11 * 2x k, k2tog, yo, 5x k, yo, skpo, k, 2x k, k2tog, yo, 4x k, k2tog, yo, edge st

row 27: edge st, 4x k, k2tog, yo, k, yo, skpo,

row 13 * k, k2tog, yo, k, yo, skpo, k, k2tog, yo, k, yo, skpo, * k, k2tog, yo, k, yo, skpo, 4x k, edge st



these are the terms of use for the

lace knitter's Advent calendar 2014 - day 2

the terms of use are valid as well for this file as for the other pattern files which will be published from Dec 1, 2014 to Dec 24, 2014

in English at http://www.unikatissima.de/e/?page_id=8992 and in German at http://www.unikatissima.de/d/?page_id=11720

terms of use

all content (text, pictures, etc) of this document is protected by copyright. this document/file is for your personal use only.

you may

- create items from this instruction,
- adapt/vary the pattern and
- sell the finished items,
- print a copy of this file for your personal use only and
- set a link to my ravelry pages (www.ravelry.com/designers/susann-hajjar) to tell friends of this document;
- **not** share this file:
 - no (re)sale of file or printed copies of this document,
 - no distribution for free or loan, nor digitally nor on paper,
 - no publication in internet (e.g. forums, blogs, etc) or any other medium;
- not mass produce items from my instructions/patterns;
- not claim the instruction/pattern as your own.

it would be great if you gave credit to unikatissima

- I really would appreciate this! Thank you.

if you have any questions about the terms of use please drop me an email: unikatissima@gmx.de

I'd love to see your shawl! :)
you can share it with us all in the ravelry group *unikatissima* at
http://www.ravelry.com/groups/unikatissima